



## **Table of Contents**

# Commercial Paper Market Commentary and Sell-Side Activity Price Discovery for Longer Dated (>3-Month) CP Buy-Side Activity Robust Demand Expected to Continue Given Peak Rate Environment Federal Reserve and Calendars

> Rate Cut Fully Priced-In for September Versus November, Previously

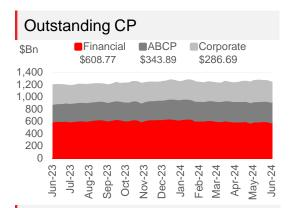
## MUFG Short Term Credit Products Team

#### **MUFG Securities Americas Inc.**

1221 Avenue of the Americas, 6th Floor New York, NY 10020-1001 Email: MUFGCP@mufgsecurities.com

Name & Title	Busines	Business Contact Details			
Capital Markets (Private Side)					
Stephany Bushweller Head, Short Term Credit Products	Tel: Email:	+1 212 405 7364 Stephany.Bushweller@mufgsecurities.com SBushweller3@bloomberg.net			
Alexandra (Ola) Wojciak Associate	Tel: Email:	+1 212 405 6607 Alexandra.Wojciak@mufgsecurities.com Awojciak5@bloomberg.net			
Trading					
Short Term Credit Trading					
Michael Graham Co-Head of CP Trading	Tel: Email:	+1 212 405 7324 Michael.Graham@mufgsecurities.com MGraham62@bloomberg.net			
Jason Psirogianes Co-Head of CP Trading	Tel: Email:	+1 212 405 7324 Jason.Psirogianes@mufgsecurities.com JPsirogiane3@bloomberg.net			
Scott Slater Analyst	Tel: Email:	+1 212 405 7076 Scott.Slater@mufgsecurities.com SSlater36@bloomberg.net			
Short Duration Sales					
Robert Reardon Head, Short Duration Sales	Tel: Email:	+1 212 405 7344 Robert.Reardon@mufgsecurities.com RReardon11@bloomberg.net			
Middle Markets Sales					
Ed Todd Head, Middle Markets Sales	Tel: Email:	+1 212 405 7094 Edward.Todd@mufgsecurities.com ETodd2@bloomberg.net			
Credit Sales					
John Karabelas Head, IG Credit Sales	Tel: Email:	+1 212 405 7167 John.Karabelas@mufgsecurities.com Jkarabelas3@bloomberg.net			

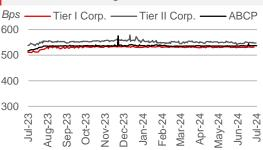
# Market Commentary and Sell-Side Activity



## Change in Outstanding CP

USCP Market			
Туре	Weekly ∆	W-o-W ∆	Y-o-Y A
Corporate	\$1.59B	0.56%	9.73%
Financial	\$7.55B	1.26%	-0.65%
ABCP	\$0.19B	0.06%	14.29%
Total CP	\$9.29B	0.75%	5.59%

## 1-Month Average CP Rates



## Change in Rates

indicative Offering Levels (bps)									
1M	W-o-W Δ	3M	W-o-W Δ						
537-548	0.00	539-549	0.00						
552-567	0.00	565-580	0.00						
600-615	0.00	608-623	0.00						
540-550	0.00	542-552	0.00						
540-550	0.00	542-552	0.00						
	1M 537-548 552-567 600-615 540-550	1M         W-ο-W Δ           537-548         0.00           552-567         0.00           600-615         0.00           540-550         0.00	1M         W-o-W Δ         3M           537-548         0.00         539-549           552-567         0.00         565-580           600-615         0.00         608-623           540-550         0.00         542-552						

<b>Benchmark Rates</b>			
Туре	7/10/2024	W-o-W ∆	Y-o-Y Δ
Fed Effective	533.00	0.00	25.00
O/N GC Repo	539.90	2.60	29.60
SOFR	534.00	1.00	29.00
1 M Term SOFR	532.87	-0.34	12.65
3 M Term SOFR	530.41	-1.02	-0.70

### Commercial Paper Market Overview

Equities climbed and US Treasuries rallied last week as markets digested key inflation data and Fedspeak renewing bets of soonerthan-expected rate cuts. In his semi-annual testimony to Congress, Fed Chair Jerome Powell noted that the Fed has made "considerable progress" toward its goal of lowering inflation to the target of 2%, but emphasized the need for "more good data". US headline and core CPI eased more than expected in June, following a soft May inflation print. Headline inflation decelerated to 3.0% year-over-year, down from 3.3% year-over-year in May, while the monthly measure decreased (-0.1%), the first decline since the onset of the pandemic. Core inflation increased 0.1% month-over-month and 3.3% yearover-year, the slowest monthly and annual gains in more than three years. Following the softer inflation reading, the market is now pricing in over a 100% chance of the first cut in September versus a November start, previously. Meanwhile, Friday's PPI Final Demand rose 0.2% month-over-month (vs. 0.1% exp.), offsetting a second month of declines in the cost of goods. On Wednesday, the S&P 500 topped 5,600 for the first time in history and set the 37th record close this year. Equities were higher on the week with the Dow, S&P, and Nasdag up 1.59%, 0.87%, and 0.25%, respectively. The 2-year closed the week at 4.45% (-16bps) and the 10-year closed at 4.18% (-9bps).

CP outstanding increased \$9.29B WoW with a \$1.59B, \$7.55B, and \$0.19B increase in Corporate paper, Financial paper, and ABCP, respectively. Given continued pent up demand from the 4th of July holiday truncated week, MUFG observed robust trading in all sectors, as expected, during the first half of the week. Following Wednesday's softer-than-expected CPI print, there is now price discovery for paper that matures after the September 18th FOMC meeting. With the markets now pricing in a 100% probability that the Fed is going to ease 25 basis points in September, MUFG observed more trading activity in shorter-dated CP (< 3-months), and expects the trend to continue as both issuers and investors reassess where longer dated CP should trade. However, MUFG expects overall demand for CP to remain high as market participants presume that rates have now peaked, with two cuts now fully priced-in before year-end. 71 users took \$404B in collateral on Thursday from the Fed's RRP Facility, as cash rich investors continue to redeploy cash into the Treasury markets.

MUFG expected decreased liquidity on Monday given Corporate Tax Day. On the data front, Empire Manufacturing data will be released on Monday; Retail Sales Advance will be released on Tuesday; MBA Mortgage Applications, Housing Starts, and Industrial Production data will be released on Wednesday; Initial Jobless Claims will be released on Thursday.



# **Buy-Side Activity**

## Money Market Flows

Money Market Funds (\$Bn)			
Туре	7/10/2024	W-o-W ∆ (%)	<b>YTD Δ (%)</b>
Prime Retail	784.27	0.53	37.33
Prime Institutional	416.12	0.61	-35.16
Government Retail	1,269.09	0.08	14.69
Government Institutional	2,203.91	0.18	14.58
Treasury Retail	345.82	0.09	24.45
Treasury Institutional	1,379.63	-0.21	13.92

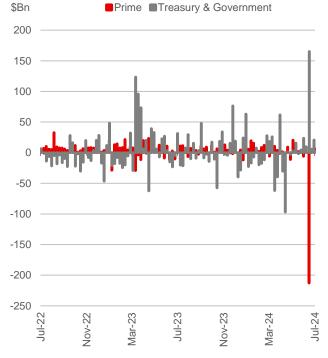
## Prime Money Fund Statistics

Prime Money Market Funds			
Туре	7/10/2024	Weekly ∆	YTD Δ
PrmRt WAM (days)	32.68	-0.22	-4.71
PrmRt WAL (days)	53.59	0.12	12.13
PrmRt 7-Day Yield (bps)	501.52	-0.83	96.99
Prmins WAM (days)	34.15	0.17	1.36
PrmIns WAL (days)	23.78	-1.31	-20.46
Prmlns 7-Day Yield (bps)	516.96	-0.95	95.29

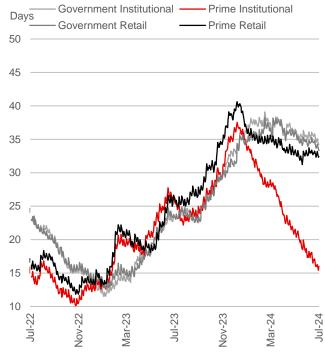
#### Overview

- Prime Institutional money fund WAMs increased by 0.17 days WoW to 34.15 days
- Prime Institutional 7-Day Yields decreased 0.95 bps WoW to 516.96 bps, while Prime Retail 7-Day Yields decreased 0.83 bps WoW to 501.52 bps
- Since SVB entered receivership, Prime Money Funds AUM have increased by \$30B, while Government and Treasury Funds have increased by \$771B and \$429B respectively
- SEC Rule 2a-7 Amendments became effective on last October 2nd
  - > In April, Prime Money Market funds increased their daily liquid asset bucket from 10% to 25%; and their weekly liquid asset bucket from 25% to 50%
  - In October, Prime Funds will need to implement mandatory fees should net redemptions exceed 5% in one day. To date, Vanguard, Capital Group, Goldman Sachs Asset Management, and Dreyfus have announced plans to shutter 2a-7 Prime funds; ~\$220B in AUM





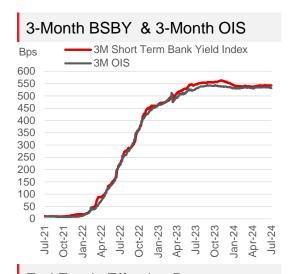
## Money Fund WAMS

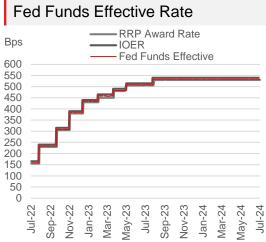


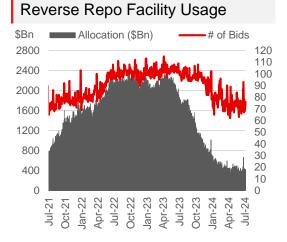
Source: Federal Reserve Bank, Bloomberg, Crane Data



## Federal Reserve and Calendars







Sources: Federal Reserve Bank, Bloomberg

# Issuance Calendar ■ Favorable – see Economic Release table below ■ SIFMA Holiday

Month-, Quarter-, Year-End, Corp. Tax Day

FOMC Meetings

■ BOE, BOJ, and/or ECB meeting

I ONO M

JUL	Y					
M	Т	W	Т	ഥ	S	Ø
1	2	3	4	5	6	7
8	9	10	11	12	13	14
15	16	17	18	19	20	21
22	23	24	25	26	27	28
29	30	3				

OCTOBER						
М	Т	W	Т	F	S	S
	1	2	3	4	5	6
7	8	9	10	11	12	13
14	15	16	17	18	19	20
21	22	23	24	25	26	27
28	29	30	31			

#### **AUGUST** W

NOVEMBER							
M	т	W	т	F	s	s	
				1	2	3	
4	5	6	7	8	9	10	
11	12	13	14	15	16	17	
18	19	20	21	22	23	24	
25	26	27	28	29	30		

SEPTEMBER								
М	Т	W	Т	F	s	s		
						1		
2	3	4	5	6	7	8		
9	10	11	12	13	14	15		
16	17	18	19	20	21	22		
23	24	25	26	27	28	29		
30								

DECEMBER							
М	Т	W	Т	F	S	s	
						1	
2	3	4	5	6	7	8	
9	10	11	12	13	14	15	
16	17	18	19	20	21	22	
23	24	25	26	27	28	29	
30	31						

Upcoming Economic Calendar							
Date	Time (ET)	Release	Period	Survey	Prior		
16-Jul	8:30	Retail Sales Advance MoM	Jun	-0.20%	0.10%		
16-Jul	8:30	Import Price Index MoM	Jun	-0.20%	-0.40%		
16-Jul	8:30	Export Price Index MoM	Jun	-0.10%	-0.60%		
17-Jul	7:00	MBA Mortgage Applications	12-Jul		-0.20%		
17-Jul	8:30	Building Permits	Jun	1398k	1386k		
17-Jul	8:30	Housing Starts	Jun	1300k	1277k		
17-Jul	8:30	Housing Starts MoM	Jun	1.80%	-5.50%		
17-Jul	9:15	Industrial Production MoM	Jun	0.30%	0.90%		
18-Jul	8:30	Initial Jobless Claims	13-Jul	230k	222k		
18-Jul	8:30	Continuing Claims	6-Jul	1857k	1852k		



## Disclaimer

The information herein provided is for information purposes only, and is not to be used or considered as investment research, a proposal or the solicitation of an offer to sell or to buy or subscribe for securities or other financial instruments. Neither this nor any other communication prepared by MUFG Bank, Ltd. ("MUFG Bank"), MUFG Securities Americas Inc., or other MUFG group companies (collectively, "MUFG") is or should be construed as investment advice, a recommendation or proposal to enter into a particular transaction or pursue a particular strategy, or any statement as to the likelihood that a particular transaction or strategy will be effective in light of your business objectives or operations. Before entering into any particular transaction, you are advised to obtain such independent financial, legal, accounting and other advice as may be appropriate under the circumstances. In any event, any decision to enter into a transaction will be yours alone, not based on information prepared or provided by MUFG. MUFG hereby disclaims any responsibility to you concerning the characterization or identification of terms, conditions, and legal or accounting or other issues or risks that may arise in connection with any particular transaction or business strategy.

Certain information contained in this presentation has been obtained or derived from third party sources and such information is believed to be correct and reliable but has not been independently verified. While MUFG believes that factual statements herein and any assumptions on which information herein are based, are in each case accurate, MUFG makes no representation or warranty regarding such accuracy and shall not be responsible for any inaccuracy in such statements or assumptions. Note that MUFG may have issued, and may in the future issue, other reports that are inconsistent with or that reach conclusions different from the information set forth herein. Such other reports, if any, reflect the different assumptions, views and/or analytical methods of the analysts who prepared them, and MUFG is under no obligation to ensure that such other reports are brought to your attention. Furthermore, the information may not be current due to, among other things, changes in the financial markets or economic environment and MUFG has no obligation to update any such information contained in this presentation.

This presentation is not intended to forecast or predict future events. Past performance is not a guarantee or indication of future results. Any prices provided herein (other than those identified as being historical) are indicative only and do not represent firm quotes as to either price or size.

The MUFG logo and name is a service mark of Mitsubishi UFJ Financial Group, Inc., and may be used by it or other MUFG group companies for branding or marketing purposes. Group companies include MUFG Bank, MUFG Americas Capital Leasing & Finance, LLC, Mitsubishi UFJ Trust and Banking Corporation, MUFG Securities Americas Inc., and deposit activities performed by banking affiliates of MUFG, including, in the United States, MUFG Bank.

This indicative financing proposal is provided for discussion purposes only and does not constitute, nor should it be construed as, a commitment to provide any financing or any assurance that the financing described herein may be available. The terms and conditions of such financing must be fully negotiated and contained in definitive documentation duly authorized, executed and delivered by all parties. In addition, the delivery of a commitment would be subject to, among other things, (i) MUFG Bank's satisfaction with the results of its legal, technical, environmental and business due diligence, (ii) final internal approvals by MUFG Bank (iii) no material adverse change in the financial condition or otherwise of the relevant parties, (iv) no material adverse change or disruption in the relevant financial markets and (v) other customary conditions, including then current market conditions. This indicative financing proposal is confidential and may not be disclosed or released to any other party without the prior written consent of MUFG.

MUFG Bank is NOT a member of the FDIC and its deposit products are NOT insured by the FDIC or by any other government agency.

© 2024 Mitsubishi UFJ Financial Group Inc. All rights reserved.

